# For Earth, For Life



## **KUBOTA TIGHT TAIL SWING UTILITY CLASS EXCAVATOR**

ISUBOJA SUSSI



# KX080-3 SUPER SERIES

The 8-Tonne Utility Class Excavator that's Perfect for Your Needs.

**₩**=

🐜 KX0803 📰



\*This information is sourced from overseas and may not necessarily apply locally. It is essential that you confirm specifications and other information with your local Kubota dealer.

## Kubota improves its largest, most advanced Utility Class excavator. Achieve industrial performance in urban environments.

KUBOTA

ubota, the world's compact excavator leader, introduces the ideal solution for jobsites requiring extra performance in tight quarters. The KX080-3 SUPER SERIES, Kubota's first 8-tonne excavator, is everything Kubota customers expect, and much more. The Kubota DI engine powers the 3-pump loadsensing hydraulic system through the hardest, heaviest work with industrial digging forces. You can work in the comfort of a safety-certified, air-conditioned cab. Plus, fuel-saving, adjustable auxiliary flow rates and auto-idle help you control operating expenses. You get all of this, and more, only from Kubota.

## **Clean-running Kubota Engine**

A 70-horsepower Kubota diesel engine provides the energy behind the powerful KX080-3S working performance. The 3331 cc Turbo **Direct-injection engine contributes to** easy starting on those cold mornings, low sound levels, and energy-saving fuel economy. And because Kubota is environmentally conscious, the engine complies with the U.S. EPA's 2008 interim Tier IV emissions regulations-without losing horsepower or ease of operation.

# 70.0 HP (52.2 kW) Output (SAEJ 1995 gross)



## Value Electric Fuel Refilling Pump

The KX080-3S's new, standard refuelling pump includes a hose long enough to refuel

from a fuel tank. With this pump, the tank can be completely filled in approximately three minutes with just a simple push of a button. Upon completion, an auto-stop feature ends fuelling to eliminate spillage.





#### Auto-Shift


Now your excavator moves how you want it to-even at high speeds. When working with heavy loads, making turns or backfilling trenches, the system automatically downshifts for more torque. This shift is so smooth and seamless you'll feel as though you've never left high speed.

## Auto Idling System

Save fuel with Kubota's Auto Idle. Reduce engine RPM instinctively when high engine speed isn't needed. When the control levers are in neutral for more than 4 seconds, the engine RPM automatically idles. Move any

control lever and the engine RPM immediately returns. This innovative feature reduces noise and exhaust emissions while reducing operating costs.





#### 3-pump Load-Sensing Hydraulic System

Kubota's load-sensing hydraulic system guarantees smoother handling, regardless of load size. It allows hydraulic oil to flow according to your precise needs. The KX080-3S's new 3-pump load-sensing system also allows you to perform simultaneous operations, such as dozing and utilising front attachments, without losing speed.

# Complies with Interim Tier IV!



KUBOTA SURVICES

KUBOTA

<u>∧</u> ¢

sugher KUBOTA

## Stability and Working Range

The KX080-3S design combines smooth, harmonised, hydraulic system performance with optimum balance in a tight tail swing excavator for versatile stability. Together with extended

dumping height, a swing boom, large bucket capacity and deep digging depth, the KX080-3S can match or exceed the latest highcapacity dumper, tipper, and construction site requirements.

#### Dozer Blade

With the high-capacity dozer blade, you don't need separate machines for site prep, digging, and finish work. Save money, time, and personnel!

## Industrial Digging

You need exceptional power when trenching through compacted soil. With the KX080-3S, elevated productivity levels are certain with the combination of 6,650 kg bucket force and 3,880 kg arm forces. The KX080-3S powers through those demanding applications so that you can quickly move on to the next job.



## **VEITE** Adjustable Maximum Oil Flow Control for Auxiliary Port

This unique function lets you control the oil flow according to your needs or the attachment in use. It eliminates the hassle of using tools to change settings manually, so you don't have to leave the cabin. When using a tilt bucket, you can slow the flow to get just the right control to gently shape a swale. Alternatively, for a brush cutter, direct the oil flow to one side of the excavator arm. The system will even store your settings



for the next time you need it, saving time and quickly regulating the flow requirements. Adjustable oil flow enhances performance and saves fuel.





## **Tight Tail Swing**

The KX080-3S is designed with a shorter rear overhang. Thanks to this contoured, tight tail design, the KX080-3S is more stable, can handle a wider range of loads, and can work in more restrictive spaces than traditional tail swing excavators.

## **360** mm


The tight tail swing of the KX080-35 maximises machine balance and increases versatility.

## Compact Machine Width

The KX080-3S is narrower than competitor models. Its compact 2,200 mm width makes it ideal for working in close conditions, and much easier to transport between job sites.

#### Third-line Hydraulic Return

When working with one-way hydraulic attachments, such as a breaker or brush cutter, the standard third-line hydraulic return system allows oil to flow directly back to the tank without running through the control valves. This contributes to less oil contamination, reduced back pressure, and greater oil flow efficiency.





# Designed for dependability, built to last.

KUBOTA 🐜

#### **Underbody Cover**

The underbody beneath the engine features a mesh cover to prevent gravel and soil from entering.

#### Two-Piece Hose Design

Kubota's innovative two-piece hose design for the dozer blade reduces hose replacement time by nearly 60% compared to nonjoint types. This design virtually eliminates the need to enter the machine for maintenance.



Carrier roller is supported from both side so that durability is improved.

100



65

#### **Increased Traction**

antine KUBOTA

The traction, when operating in low speed, has been increased by 9% to help ensure an efficient and productive day on the job.



## **Triple Opening Bonnet**

All three of the excavator's access panels can open at once. This allows you to easily inspect and view the centrally located components of the KX080-3S. You can easily access the hydraulic components under the centre hood, or the battery, oil filter and tool box under the right hood. Maintaining your excavator has never been this easy.



## **ROPS/FOPS** Cabin

The ROPS/FOPS certified cabin provides protection in the event of accidental rollovers and falling objects.

## **Movable Console**

Raise the safety control lever and the console moves with it, providing more room for entry and exit. To prevent unexpected machine movement during entry or exit, all control levers are then disabled until the console is back in place.

## **Boom Anti-Drop Valve**

Standard equipment on the KX080-3S, the antidrop valve prevents an elevated load from dropping unexpectedly.



## **Overload Alarm**

To better ensure worker safety and equipment condition, the KX080-3S comes equipped with an overload alarm. This alarm alerts the operator when load capacity has been exceeded, helping to prevent possible injury to workers and costly damage to the excavator and worksite.



## Swivel Negative Brake

The swivel negative brake automatically locks the swivel function in its current position. This prevents unexpected machine movement. It's particularly useful during work or when transporting the excavator between worksites.

# Make hard work seem easier with our ergonomic, user-centred cab.

KUBOTA Sector

#### **Cup Holder**

Digging can be thirsty work, and with the convenient cup holder, you can work and still quench your thirst without leaving the cabin.





#### **Digital Panel**

Informative, interactive and functional, Kubota's Intelligent Control System LCD panel accurately displays timely diagnostic readings and routine maintenance alerts. You'll be kept informed of your current working conditions, engine RPM, temperature and oil levels. It even emits an alert when the tank is nearly full during refuelling. These new features help reduce downtime and costly repair fees.





Low fuel display



#### **Easy-open Front Window**

Unlike many excavator windows, the front glass window of the KX080-3S opens with ease. Just flip the latch on the side of the window and slide it up. A gasassist mechanism makes this action almost effortless.



## Air Conditioner

The KX080-3S features an air conditioner/ heater for greater climate control. In addition, fresh outside air can be easily introduced by activating the external air vent.





Heating

## **Cab Guttering**

The KX080-3S now features a guttering system to the cab's roof. This helps prevent rainwater from entering the cab, even when the window is open on a rainy day.

#### Window Guard

Operators need protection from flying chips and debris when using some attachments. On some sites, antivandalism is important. Kubota provides the window guard mounting points around the front window as a standard feature.

#### **Advanced Visibility Mirrors**

Kubota has reshaped the rearview mirror to offer a wider range of visibility. Together with the two side-view mirrors, you get a better view of your worksite, as well as your immediate surroundings.



#### **Deluxe Suspension Seat**

Designed and engineered with comfort in mind, Kubota's high-back suspension seat reduces strain and minimises operator fatigue. It reclines to accommodate your individual posture, and offers weight compensation, firm arm support and retractable seat belts.





The Two-Pattern Selection System can shift control styles, whether it's the ISO pattern or the SAE backhoe pattern, with the simple turn of a switch.

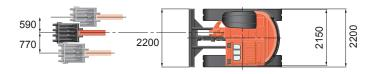


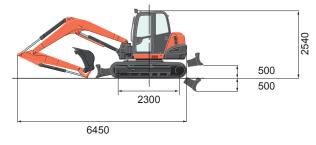
## **SPECIFICATIONS**

Model				KX080-3S		
Type of cabin				ROPS / FOPS cabin		
Type of tracks				Rubber / Steel		
	Model			Kubota V3307 DI-T		
Engine	Output (SAEJ 1995 g	ross)	HP (kW)/rpm	70.0 (52.2) / 2000		
	Output (SAEJ 1349 net)		HP (kW)/rpm	66.5 (49.6) / 2000		
	Displacement		СС	3331		
Dimensione	Overall length		mm	6450		
	Overall height		mm	2540		
Dimensions	Overall width		mm	2200		
	Min. ground clearance		mm	390		
	Pump capacity		ℓ/min	72.0 Variable × 2 / 66.6 Gear ×1		
Hydraulic system	Auxiliary hydraulic flow		ℓ/min	100 / 66.6		
System	Max. breakout force	Bucket / Arm	kgf	6650 / 3880		
	Travel speed	Low / High	km/h	2.7 / 4.9		
	Max. traction force	Low speed	kgf	6630		
	Tumbler distance		mm	2300		
Drive system	Crawler length		mm	2900		
	Shoe width	Rubber / Steel	mm	450 / 450		
	Ground contact pressure	Rubber / Steel	kgf/cm <sup>2</sup>	0.367 / 0.369		
O in a sector	Unit swing speed		rpm	9.5		
Swing system	Boom swing angle	Left / Right	degree	70 / 60		
Blade	Dimensions	Width	mm	2200		
		Height	mm	500		
	Max. lift above ground		mm	500		
	Max. drop below grou	Ind	mm	500		
Hydraulic oil (reservoir / system)			l	75 / 135		
Fuel reservoir			l	115		
Operating weight (Including operatoris weight 80 kg.)		Rubber / Steel	kgs	8280 / 8330		

The company reserves the right to change the above specifications without notice. This brochure is for descriptive purposes only. Please contact your local Kubota dealer for warranty infomation. For your safety, Kubota strongly recommends the use of a Rollover Protective Structure (ROPS) and seat belt for almost all applications.

## DIMENSIONS

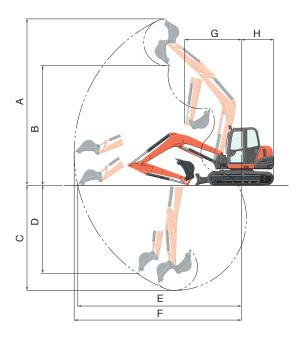




mm

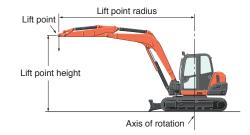
## **WORKING RANGE**

	M		KX080-3S	
А	Max. digging height		mm	7300
В	Max. dumping height		mm	5250
С	Max. digging depth		mm	4600
D	Max. vertical digging	depth	mm	3850
Е	Max. digging radius a	it ground	mm	7170
F	Max. digging radius		mm	7330
G	Min. turning radius	w/o swing	mm	2490
		w/ swing	mm	2000
Н	Min. tail turning radiu	S	mm	1460



## LIFTING CAPACITY

LIFT POINT HEIGHT (m)		LIFTING CAPACITY OVER-FRONT BLADE DOWN			LIFTING CAPACITY OVER-SIDE		
		unit=ton			unit=ton		
		LIFT POINT RADIUS (m)			LIFT POINT RADIUS (m)		
		3	5	MAX	3	5	MAX
	3	2.20	1.65	1.55	2.20	1.10	0.80
	2	3.35	1.85	1.60	2.25	1.05	0.70
	1	4.15	2.05	1.60	2.05	1.00	0.70
GL	0	4.35	2.15	1.65	1.95	0.95	0.70



Machine with cabin and rubber crawler, without bucket

©2012 Kubota Corporation

# Kubota

### **KUBOTA Tractor Australia Pty Ltd**

25-29 Permas Way, TRUGANINA Vic, 3029 Freecall: 1300-582-582 Email: sales@kubota.com.au Web Site: http://www.kubota.com.au

#### **CB Norwood Distributor Ltd**

PO Box 1265, 888 Tremaine Avenue, Palmerston North 0800 KUBOTA Tel: 06 356 4920 Fax: 06 356 4939 **Web site: http://www.kubota.co.nz**